Draw a Cockroach

What You Need:

- paper
- pencil
- crayons or colored pencils

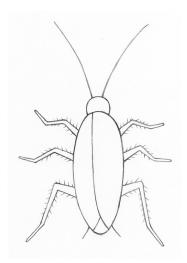







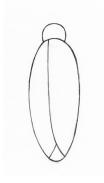
What You Do:

- Draw a long oval for the body. Make a line down it to show the wings.
 Add a small circle on top for the head.
- 2. Draw two long antennae. Add six spiky legs. Add two hairs to the bug's rear.



 Color your cockroach.
Most are black or brown, but some are very colorful.







Activity from Fast Facts About Cockroaches by Lisa J. Amstutz (Fast Facts About Bugs and Spiders series)

capstone Cap